THE 4TH INTERNATIONAL CONFERENCE ON ALUMINUM ALLOYS

STUDY ON AI-LI 8090 EXTRUDATES—THEIR MECHANICAL PROPERTIES AND CORROSION PROPERTIES

Z. Lu, J. Qiang, Y. W. Li, Y. L. Wu Institute of Aeronautical Materials, Beijng, P.R. China

Abstract

The mechanical and corrosion properties of differently shaped 8090 extrusions were investigated. Strength and fatigue properties have been shown to be higher than those of 2024, LY16 and LY12 alloys, but the ductility is much lower compared with 2024-T3 and Ly12CZ. The exfloliation corrosion resistance for 8090 extrusions have been found to be a little lower than traditional alloys and the SCC properties higher than those of Ly16 and Ly12. In general, the properties for 8090 ectrusions can meet the requirments of applications. It can be said that in the near future, 8090 entrusions will be used in aircrafts for structural manufacture.

Key Words: Al-Li 8090 Extrudates, Mechanical Properties, Corrosion Properties.

1. Introduction

The aerospace industry has considerable interest in Al-Li alloys because of their potential to reduce structural weight owing to their higher modulu and lower density compared with traditional alloys^[1]. Based on the detailed cost analyse for stringers, outer skin and window frames made by Airbus Company, the thin-walled products have been shown within the net gain range of additional costs associated with weight saving^[2]. Therefore, thin-walled extrusions have been thought to be able to replace parts of the traditional a-luminium alloys for stringer making because of their low fly-to-buy ratio. It is necessary to study the properties of Al-Li extrudates, so that some data can be gained for the design and manufacture of products.

2. Material and Treatment

The materials used in this study were supplied by Beijing Institute of Aeronautical Materials. The ingots were manufactured using semi-continuous casting technique. After homogenization, the surfaces of the ingots were removed and then extruded. Some kinds of semi-finished products were gained as shown in Fig1. The extrudates were solution treated, water quenched, $2\sim 3\%$ pre-stretched and then artificially aged at 190°C for 16 hours. The micophotograph shows that the grain structure of these extrusions is mainly unrecrystallized, as shows in Fig2. The alloy composision is listed in Table 1.

Li	Cu	Mg	Zr	Ti	Fe	Si	Al
2.40~ 2.53	1.14~ 1.18	0.82~ 0.86	0.08~ 0.12	<0.05	<0.05	<0.05	bal.

Table 1 Alloy Composition

3. Mechanical Properties

Alloy	Extrusion	Direction	$\frac{\sigma_b(MPa)}{\min. \sim \max.}$ ave.	$\frac{\sigma_{0.2}(MPa)}{\min. \sim \max.}$ ave,	$\frac{\delta_5(\%)}{\min. \sim \max.}$ ave.
	11×55 mm	L	$\frac{549\sim579}{568}$	$\frac{495\sim541}{518}$	$\frac{4.7 \sim 9.4}{7.0}$
8090	Extruded bar	LT	$\frac{511 \sim 528}{521}$	$\frac{446 \sim 472}{456}$	$\frac{5.6 \sim 9.5}{7.6}$
8090	Extrudate XC111—48	L	$\frac{491 \sim 543}{515}$	$\frac{429 \sim 457}{439}$	$\frac{5.1 \sim 6.2}{5.7}$
8090	Extrudate XC111—4	L	$\frac{507 \sim 531}{525}$	$\frac{431 \sim 448}{439}$	$\frac{5.0 \sim 6.3}{5.7}$
2024— T3510	Extruded bar	L	$\frac{494 \sim 501}{497}$	$\frac{388 \sim 394}{390}$	$\frac{14.2 \sim 16.0}{14.8}$
2024— T8510	Extruded bar	L	$\frac{491 \sim 493}{492}$	$\frac{441 \sim 447}{444}$	$\frac{6.4 \sim 9.2}{7.2}$
Ly12CZ	Thin-walled extrudates	L	$\frac{467 \sim 506}{478}$	$\frac{363 \sim 383}{370}$	$\frac{16.2 \sim 17.6}{16.9}$
Ly12CS	Thin-walled extrudates	L	$\frac{475 \sim 478}{476}$	$\frac{411 \sim 415}{413}$	$\frac{6.8 \sim 7.0}{6.9}$

Table 2 Tensile properties of extrudates

Tensile properties of these extrudates are listed in Table 2, compared with those of Ly12 and 2024 alloys.

The ultimate strength for 8090 is higher than that of alloy 2024 and Ly12, the yeild strength is equivalent to that of 2024-T8510 and Ly12CS, but the elongation is much lower than that of 2024-T3510 and Ly12CZ. It has been suggested that the low ductility is caused by the co-planar slip associated with shearing of the coherent δ' particles which result in strain location on grain boundary and the PFZs^[3], so that the low ductility must be considered in the applications of this alloy. The fracture surface of 8090 tensile specimen shows a mixed mode of transgranular and intergranular fracture, as shown in Fig. 3.

Compressive properties were tested on the ϕ 25mm exruded rod, the size of the test specimen is ϕ 15 \times 15mm. The results are compared with those for 2024-T3510 and 2024-T8510, as shown in table 3.

Alloy and Temper Properties	8090	2024 — T3510	2024 — T8510
$Ec(GPa)\frac{\min. \sim \max.}{ave.}$	$\frac{75 \sim 77}{76}$	$\frac{74 \sim 75}{74.5}$	$\frac{75 \sim 76}{75.2}$
$\sigma_{-0.2}(MPa) \frac{\min. \sim \max.}{ave.}$	$\frac{554 \sim 561}{557}$	$\frac{321 \sim 335}{330}$	$\frac{415 \sim 417}{438}$

Table 3 Compressive properties of 8090, 2024 alloys

As can be seen in Table 3, the compressive modulu is higher than that of 2024 alloy, but the difference between these two modulus is less than those gained by tensile tests. The compressive yield strength of 8090 is about 20% higher than that of 2024-T8510 and 40% higher than that of 2024-T3510.

The results of constant-amplitued fatigue crack growth tests on 11×55 mm extruded bar in T-L and L-T direction are shown in Fig. 4 The data shown in these figures were deternined at a R-ratio of 0.1, cyclic-load frequency of 10HZ, the data are compared with the corresponding data for 2024-T3510 and 2024-T8510. The fatigue creep-growth rate for the 8090 alloy is slower than 2024-T3510 and 2024-T8510.

The results of smooth axial-stress fatigue tests on \$25mm extruded rod and the results of notch axial-stress fatigure tests (Kt=3) on extrudate XC111-48 are shown in Fig5. All

data in this figure were determind at a R-ratio 0.1, cyclic-load freqrency of 120HZ and in the L direction. The data in this figure are compared with the data corresponding for 2024-T8510 and Ly12CS. It has been found that the fatigue strength for 8090 is higher than that of 2024-T8510 and Ly12CS.

4. Corrosion Behaviour

Tests of interguanular corrosion properties were performed on extrudate XC111-11. These tests were carried out on unmachined surfaces of the extrudates. The results are compared with those for LY12 alloy, as shown in Table 4.

Alloy	Temper	Corr. Depth(mm)	Attack
8090	Artificially aged	0. 23	Intergranular
Ly12CZ	Naturally aged	_	Pitting
Ly12CS Artificially aged		0.25	Intergranular

Table 4 Intergranular corrosion test results

Exfloliation tests were carried out on both machined and original surfaces, the results are shown in Table 5.

Specimen	Original surface	T/10 Machined surface	T/2 Machined surface
Extrudate XC111-48	EB	EC	EC
11×15mm Extruded bar	EA	EB	

Table 5 Exco test results of 8090

As has been shown in Table 5 the and exfloliation corrosion resistance is a little lower than that of traditional alloys. Maybe this is the nature of this alloy. By the way, 8090 alloy must be well protected to prevent surface attack.

The stress corrosion cracking resistance of the extrudates were determined by tensile

tests (in L direction) using a 3.5% NaCl solution under constant load, the data of the tests are compared with the corresponding data for Ly12CS and Ly16CS respectively, as shown in Table 6.

Alloy	Aging temper	Stress(MPa)	Time to failure(hour) $\frac{\min. \sim \max.}{ave.}$	
		338. 1	$\frac{158\sim380}{234}$	
8090	190 C /16h	289.8	$\frac{196 \sim 367}{280}$	
		241.5	$\frac{356 \sim 910}{612}$	
	165 C/16h	218	$\frac{2\sim22}{7}$	
	190°C/18h	218	$\frac{23\sim123}{61}$	
Ly16	210°C/12h	218	$\frac{43\sim\!168}{74}$	
	210°C/12h	196	$\frac{147 \sim 218}{159}$	
	190 C/36h	196	$\frac{136\sim 341}{167}$	
	190 C/6h	347	$\frac{140 \sim 238}{167}$	
1 10	190 C/8h	347	$\frac{72 \sim 186}{140}$	
Ly12 -	190°C/12h	282	$\frac{170 \sim 339}{260}$	
	190°C/12h	347	$\frac{188 \sim 235}{201}$	

Table 6 SCC test results of 8090, Ly12, Ly16

The SCC resistance for 8090 is obviously higher than that of Ly16CS and Ly12CS.

5. Conclusion

The lower density of 8090 compared with traditional alloy 2024, Ly12 and Ly16 provides a potential for weight saving in aerospace applications. The machanical properties have been found to be able to meet the requirments for structure manufacturing. The ductility for 8090 is lower than traditonal alloys, but in some cases, low ductility is not a problem in applications. The exfloliation resistant property for 8090 is a little lower than that of traditional alloys, but in most cases this disadvantage can be compensated by finishing techniques.

In general, it can be said that the 8090 extrudates can be used in aircrafts in the near future for its good properties and relatively low costs compared with other Al-Li semi-finished products.

References

- R. E. Lewis, D. Webster and I. G. Palmer, A Feasibility Study For Development of structural aluminium Alloys from Rapidly Solidified Powders for Aerospace Structral Applications, Lockheed Palo Alto Research Laboratory Final Report, Contact F33615-7, 7-C-5186, Technical Report No. AFML-TR-78-102, July, 1978
- 2. K. H. Rendigs and Bremen, Aluminium. 67 Jahrgang 1991, 5, 458.
- 3. S. Suresh, A. K. Vasudevan, M. Tosten and P. R. Howell, Acta Metall., 35 (1987), 25.

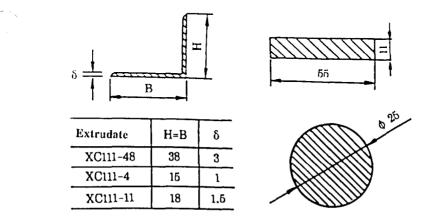


Fig. 1 The sizes and shapes of the extrudates used in this study (Unit: mm)





Fig. 2 Optial micrograph of the extrudates

Fig. 3 Scanning electron micrograph of the fracture surface

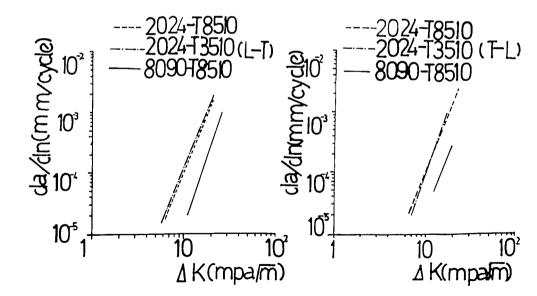


Fig. 4 Fatigue crack growth rates for 8090 compared with 2024

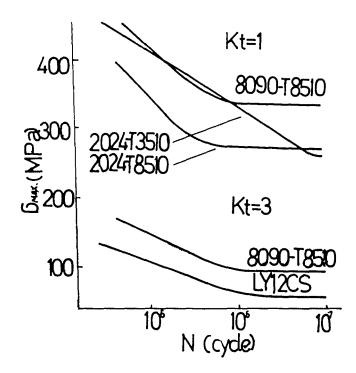


Fig. 5 Stress fatigue data for 8090 compared with 2024 and LY12